# HOW TO PURCHASE PRODUCT & USE REWARD POINTS TO COUPON AND ADD TO CART

- How to convert points to coupons & redeem against purchases
- Every 20 points = 1 coupon
- A separate coupon is generated each time you convert points to coupons
- Reward points don't accumulate on freight charge.

Click "SHOP" on menu

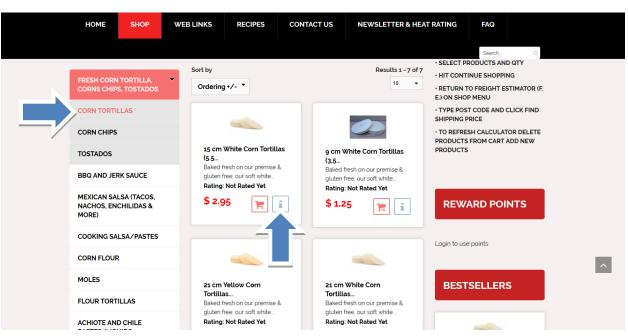
SELECT PRODUCT-via product category. e.g. search for white corn tortilla.



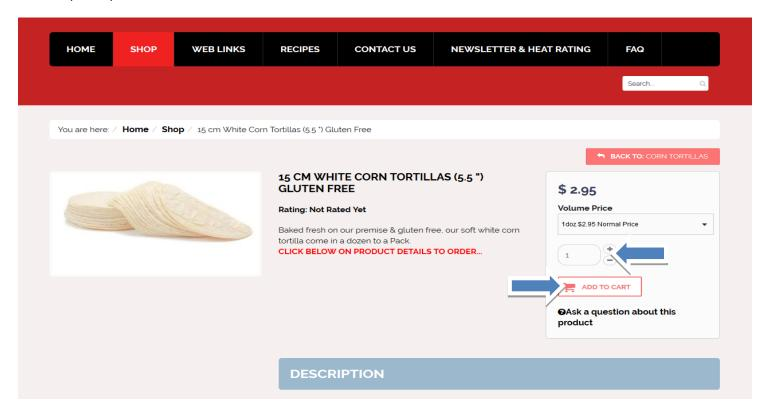
Click on left hand side on category tree CORN TORTILLAS

Click on information button "i" to access to the product

### **Standard Product**

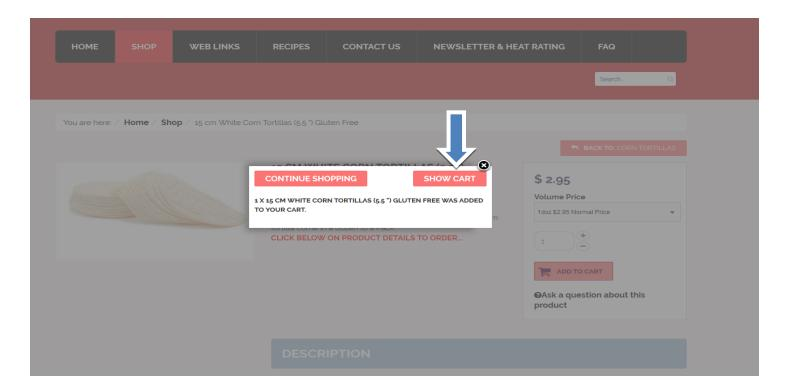


## Choose quantity and click "ADD TO CART"

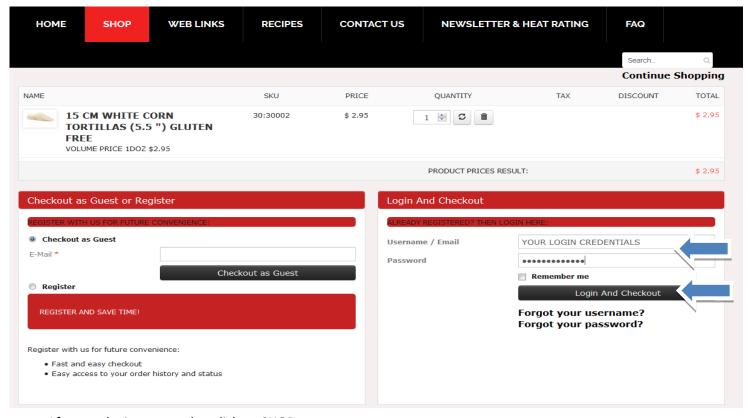


Click on "show cart" to view your purchase or to proceed to checkout.

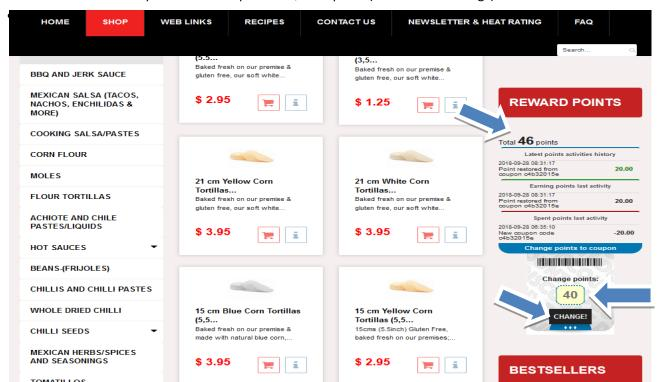
Or click "continue shopping"

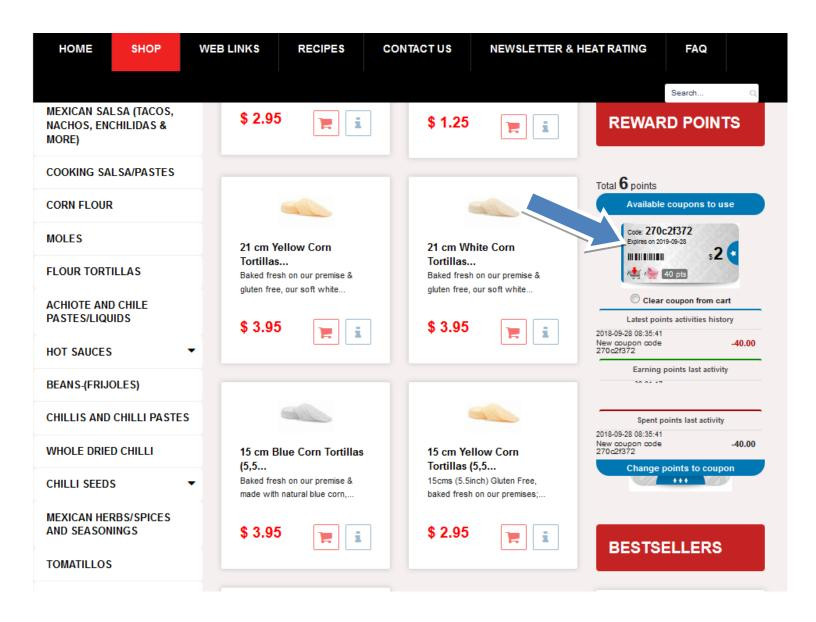


- TYPE YOUR USER NAME AND PASSWORD TO PROGRESS TO CHECKOUT MODULE. (If already registered)
- NEW USERS-
  - NEED TO REGISTER FIRST VIA THE REGISTER RADIO BUTTON or
- Proceed as a guest GUESTS-/ CASUAL USER. —(Important rewards points & other promotions are not available to onregistered users.) TYPE IN EMAIL ADDRESS, CLICK ON "CHECKOUT AS GUEST" & COMPLETE THE FORM ON THE NEXT STEP.

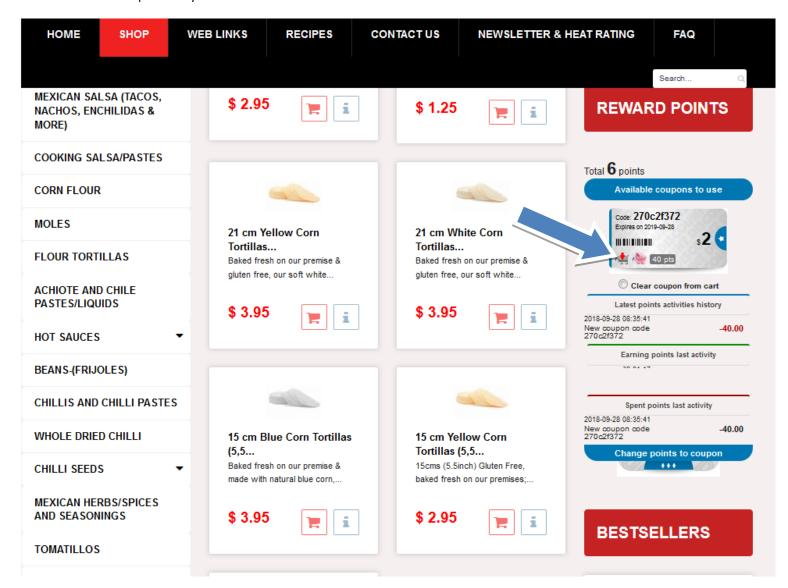


- After you login you need to click on **SHOP** menu,
- Click Over CHANGE POINTS TO COUPON on the blue tab under REWARD POINTS & choose how many points you
  would like to convert into coupons. E.g. 46 points balance & convert to 40 points to coupons. (\$1 coupon = 20 points).
   The amended user points will be 6 points & \$2 coupons. (see below workings)

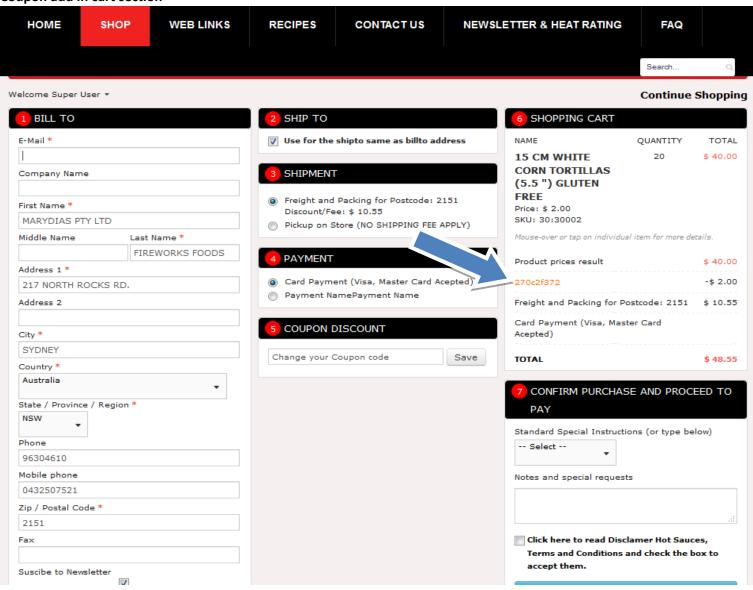




To use redeem this coupon against purchases, just press on small cart icon inside of the coupon and this will place automatically the discount value of the coupon in to your cart.



Coupon add in cart section



AFTER YOU ACTIVATE THE COPON ON CART, YOU CAN PROCEDE TO PAY.

#### Complete order details including SHIPPING AND credit card details

"1- BILL TO" Fill or update your form.

**"2 SHIP TO"** By default same as the Bill-To. To nominate a different SHIP-TO address, <u>uncheck box</u> & update delivery address. Select shipment method

- a. "Freight and Packing for post code" this option calculate depend on your address information
- b. "Pickup on Store" this option is for (NO SHIPPING FEE APPLY)

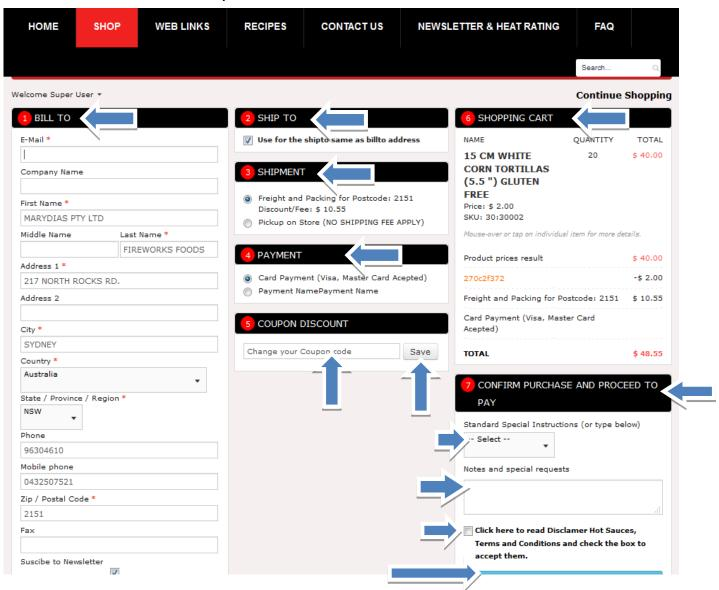
"4 PAYMENT- Fireworksfoods uses Commonwealth Bank COMMWEB encrypted gateway for added security.

"5 COUPON DISCOUNT" Enter your coupon & click SAVE button to receive your discount

**"6 SHOPPING CART"** You can view your order prior to purchase confirmation stage. Prior to proceeding to checkout, Users will be required to confirm their understanding of our "Hot disclaimer & term & conditions.

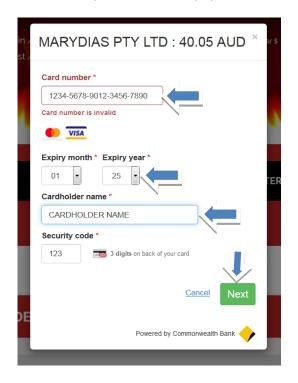
7. DELIVERY INSTRUCTION -Enter any instructions in the "Notes and special requests" field .e.g. leave at front door if no one is at home.

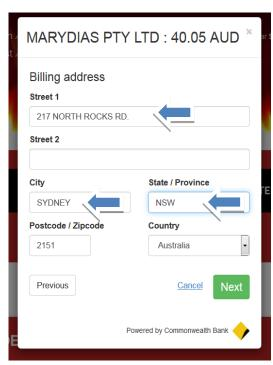
#### "7 Confirm Purchase and Proceed to Pay

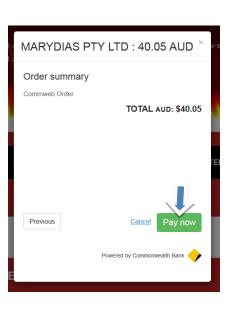


## Payment method (The minimum purchase value is \$ 20.00.)

• Complete credit card payment forms







After you payment is complete you will receive a screen with your order number, you can log out or continue shopping.

